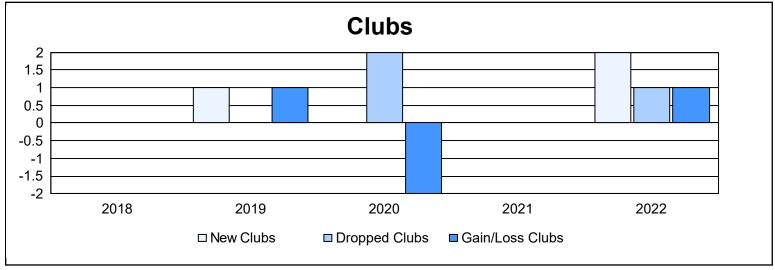
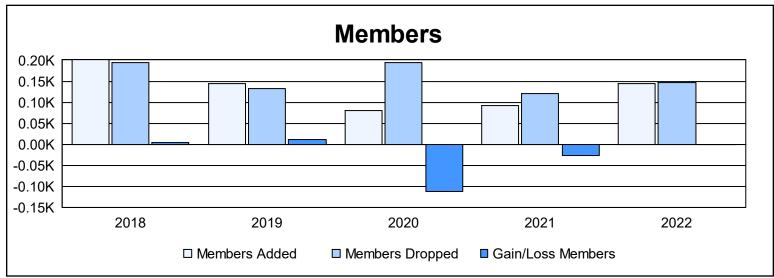
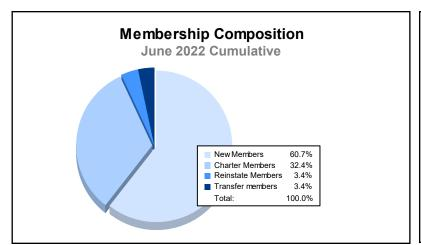
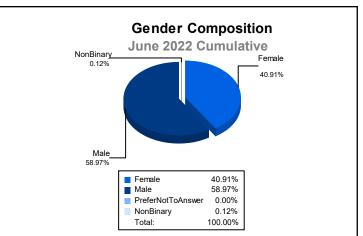
District 12 N As of June 2022 Cumulative

Year	New Clubs	Dropped Clubs	Gain/ Loss Clubs	New Members	Charter Members	Reinstate Members	Transfer Members	Total Member Added	Total Members Dropped	Gain/ Loss Members
2017-2018	0	0	0	164	21	6	9	200	195	5
2018-2019	1	0	1	112	25	2	5	144	132	12
2019-2020	0	2	-2	62	2	3	13	80	193	-113
2020-2021	0	0	0	83	0	3	7	93	120	-27
2021-2022	2	1	1	88	47	5	5	145	146	-1
Average	1	1	0	102	19	4	8	132	157	-25









MBR0065 Page 2 of 2 4/10/2023 8:11:59AM